

exquisite reasons
why choosing a
SafeGuard
Composite Door
will turn your house
into your home



IST

SafeGuard Composite Doors you'll love them!

All SafeGuard doors offer high quality protection more than skin deep. Their richly grained surface is extremely durable, with a look and feel of a traditional timber door – but requires only











BACKGROUND

A SafeGuard door has been designed to be both attractive and practical. We have a variety of distinctive doors and decorative glass ranges. All are available in a wealth of colours so you can design a door that makes a personal statement about you and your home. You'll also find lots of little design touches that set our doors apart from others ensuring your home can stand out from others around you.

When it comes to practicality, a SafeGuard Composite

Door more than measures up. It meets and exceeds all the UK's **security standards** for domestic doors as well as offering exceptional protection from the elements, something that's reflected in the fact that it's one of the most thermally efficient doors you can buy. Reducing heating bills and your carbon footprint.

CHOICE

There are three SafeGuard ranges to choose from, The Traditional Range,

The Contemporary Range and The NEW Cottage Range offering over 50 standard door
styles. Nine standard colour options and a choice of over 36 Prestige colours. When
combined with over 100 decorative glass options that's a range of over 250,000 options!

Ultra secure multi point locking comes as standard on all our doors with a variety of high quality hardware that complements and enhances your door, from chrome handles to security chains and spy hole viewers.

For the ultimate finishing touch choose from one of our extensive decorative glass ranges. From traditional to modern, or even ultra modern with contemporary styles, the choice is vast. We offer triple glazed units for high performance heat and sound insulation.

Our triple glazed units have the added advantage of protecting the decorative centre pane. It prevents

oxidisation of the lead caming (often associated with decorative double glazing) and keeps the intricate glass designs clean and dust free. A wipe over the smooth glass outer panes is all it takes to keep your decorative glass clean and sparkling.

So whether you want a traditional or modern entrance to your home our Safeguard door range will have a door for you.



why our doors are number 1

SafeGuard composite doors are one of the UK's leading brands of residential doors, manufactured and assembled using only the best of components, you can rest assured these hand built doors are amongst the best available.















EXCEPTIONAL DURABILITY

A SafeGuard GRP composite door's high impact resistant glass reinforced polyester (GRP) skin will maintain its pristine appearance in the face of everyday knocks and scratches and beyond. This durability is reflected in the comprehensive manufacturer's structural and surface warranties that come with every SafeGuard GRP composite door.

EXCELLENT WEATHERPROOFING


A SafeGuard GRP composite door has water resistant polymer composite rails that protect its core. This means it won't suffer from water absorption which can lead to skin delamination and cause functional problems that lesser products have. Your door will keep the weather at bay and stay looking good for longer.

SUPERB SOUND INSULATION

A SafeGuard GRP composite door has a weighted noise reduction of 31 decibels. It means you can be sure your new door will keep outside noise to a minimum, helping to make your home the haven you want it to be.

LOW MAINTENANCE

Everything about a SafeGuard GRP composite door is designed to be easy to maintain, including the triple glazed insulated glass unit which encapsulates the delicate decorative glazing between two panes of clear glass, protecting it and making it easy to keep clean. An occasional wipe down with warm soapy water and a soft cloth is all a SafeGuard door needs to keep it looking great.



RD feeling safe & secure

All Safeguard composite doors are fitted with a top quality multipoint locking system as standard and have been tested under stringent independent conditions against 'intruder attack'.

The SafeGuard door has been certified to PAS23 and PAS24 standards. PAS24 is an enhanced security performance test that not all doors can achieve, so if you want to ensure your home has the highest level of security you should always ask for a SafeGuard door by name.







fitted as standard



When the Ultion lock detects an attack, it goes into **ULTION ULTION** A hidden attack lock secures the mechanism Double Anti-Snap protection Pins Twice as many as The intruder needs to snap Ultion twice before normal locks. he see's the core. **Drill Defences** 6 hardened steel Attack locks rods and 2 plates in Lock still works from both ends. inside after an attack. Denser than iron The molybdenum core that houses the attack pins.

Millions of doors in the UK can be opened quietly in under 20 seconds with normal tools. Even the most secure multi-point hook mechanisms are disabled when the cylinder lock is snapped or bumped.

To guard against this all SafeGuard Composite doors are now fitted with the ultion locking cylinder as standard. The ultion lock has been designed to offer the ultimate defence against this and other well known cylinder lock attacks.









PROTECTS FOR LONGER

The close keyway wipes debris off the key to stop jamming and lockouts.

1 SOLD SECURE DIAMOND

The standard most 3 star locks can't achieve.



COMBINATIONS Produced from the

11 pins

UMAGNETS

Magnetised keys carry metal filings from other keys and coins into the lock.

energy efficiency


A SafeGuard composite door is more energy efficient than a traditional timber door or a solid timber core composite door – **fact!**

These days, we all worry about how much energy our homes use. The rising cost of our energy bills and our impact on the environment mean we want to keep our consumption to a minimum.


One of the best ways to do this is to choose thermally efficient products that keep warmth in and cold out, saving money and emissions.

When it comes to thermally efficient doors, a Safeguard GRP composite door is the best choice you can make.






Traditional timber panelled door



Solid timber core composite door



Safeguard composite door

The alphabetical, colour coded scales shown in this brochure follow the same grading system as that found in white goods with 'A' representing the most energy efficient.

The photos show the thermal efficiency of each of the doors we tested. The darker the blue, the less heat is being lost. Reds and greens - the predominant colours on the timber door - indicate high heat loss.

More thermally efficient than a 48mm solid timber core composite door.

7% More thermally efficient than a 44mm traditional panelled door.

Doors were tested at the University of Salford's Energy House. This represents a typical Salford 1919 terraced house and its construction represents 21% of the UK's current housing stock. The house has been reconstructed in a fully environmentally controllable chamber, in which climatic conditions can be maintained, varied, repeated and patterns monitored. For the test, the inside temperature of the Energy House was 25°C with an exterior temperature of 5°C.



technical information

CONSTRUCTION

Every Safeguard composite door is manufactured to the highest of standards to ensure it is strong, durable and secure. We have sold tens of thousands of doors to date, evidence of the quality and exacting specification we demand.

The door has a perimeter sub-frame of a solid, waterresistant polymer material, which is reinforced with Laminated Veneered Lumber (LVL). A thermoset GRP skin is bonded to this sub-frame and the core of the door is then filled with high density, 100% CFC-free polyurethane foam. Finally, water resistant polymer composite rails protect the core from damage or water absorption.

The door's core is what makes it so thermally efficient and so good at reducing sound. In fact, as you can see from the images on page 8, it is the most thermally efficient door on the market, increasing your home's energy efficiency and saving you money on your energy bills.

The high impact resistant thermoset GRP skin not only keeps your door looking good, it will not expand and contract laterally so your door will not crack or delaminate. All standard solid colours are pre-pigmented and beautifully through-coloured. All other colours are oversprayed with a durable paint that will not peel or crack.

CARE AND MAINTENANCE

Your Safeguard composite door has been designed to be easy to maintain. To keep your door clean, prolong the life of the surface finish and protect your warranty, we recommend you wash it regularly using warm soapy water (washing up liquid is ideal) and a soft, lintfree cloth. If you live in a coastal area, in a heavily industrialised area or near a main road, you may need to clean your door more frequently. Some surface colours will degrade over time due to exposure to UV.

It is important that you DO NOT use any of the following on your door, as this may damage the surface finish.

- abrasive cleaners or scouring pads
- any type of bleach or solvent (e.g. white spirit, methylated spirit, cellulose thinners, acetone or nail varnish remover)
- any type of adhesives or tack for providing temporary protection or fixing of seasonal or other decorations etc.
- high pressure or steam cleaners

TECHNICAL FIGURES

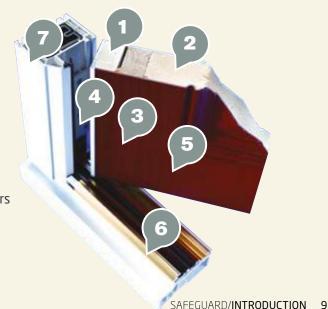
A Safeguard composite door has a wealth of facts and figures that prove its quality. The door:

- achieves BS 6375-1 for weather tightness, air, wind and water
- PAS24: 2016 Enhanced Security Standard, a prerequisite for achieving Secured by Design status
- reduces outdoor noise by an average of 31dB
- achieves Global Warming Potential (GWP) score of less than 5 and Ozone Depletion Potential (ODP) score of zero
- meets UK Building Regulations U value requirements of 1.6 W/M2K

In other words, everything about a Safeguard composite door has been designed to enhance your home for years to come.

what makes our doors the best

- 1. Stable solid water resistant ploymer stiles and rails. Reinforced with [LVL] timber
- 2. High density insulation foam core
- 3. High impact resistant grained GRP skins
- **4.** Full face aluminium hinge and lockplates on all standard doors
- 5. Weather tested to BS6375
- **6.** Slim low step over aluminium threshold with twin seals Part M compliant available
- 7. Dedicated 70mm reinforced PVC-U frame



the Prestige Colour Range

Let us inspire you with our selection of 36 Bespoke colours specially chosen for you. Available on any of our Traditional, Contemporary, Cottage and Stable doors.



Note: Whilst every effort is made in the printing process to replicate the RAL colours shown here, subtle shade differences may occur. For a more accurate representation of the colour please ask your installer to show you their 'Colour Swatch Book.'

STANDARD COLOURS FOR THE TRADITIONAL & CONTEMPORARY RANGES

















STANDARD COLOURS FOR THE NEW COTTAGE RANGE









PRESTIGE COLOUR RANGE



Distant

Blue

RAL 5023

Wine

RAL 3005

Red



RAL 5011

Pastel Violet

RAL 4009

Ruby

RAL 3003

Red



RAL 5002

Blue

Lilac

RAL 4005

Traffic

RAL 3020

Red



RAL 5009

Signal Violet

RAL 4008

Vermilion

RAL 2002



RAL 5015



RAL 5024





RAL 4002



RAL 4007



RAL 1033

RAL 1021



KEY Our Name for the colour

← number*

*[RAL numbering is used for information defining standard colours for paint and coatings and is the most popular Central European Colour Standard used today.

Note:

Additional premiums and longer lead times apply to Prestige colours.

doors, doors, doors...

FOUR GREAT RANGES TO CHOOSE FROM

Traditional: Offering an array of time honoured designs.

DURHAM

Contemporary: Dramatically positioned glazing creating a more modern feel.

NEW Cottage: A classic range with rustic charm.

Stable: The perfect door for a traditional property.

TRADITIONAL



PAGE 12-13



PAGE 12-13

DUNSTER



PAGE 12-13



PAGE 14-15



PAGE 14-15



PAGE 16-17 PAGE 18-19



PAGE 20-21

AINTREE



PAGE 20-21



PAGE 22-23



PAGE 24-25

CONTEMPORARY



PAGE 12-13

PAGE 26-27 PAGE 26-27





PAGE 26-27



PAGE 40-41

PAGE 28-29



PAGE 28-29



PAGE 28-29



PAGE 30-31



PAGE 32-33



PAGE 32-33 PAGE 32-33

STABLE DOOR RANGE

HAYDOCK

ETAL SKIPTON PAGE 34-35



PAGE 36-37

CONTEMPORARY CONTINUED



PAGE 38-39 PAGE 38-39





NEW COTTAGE WILLOW BEECH



PAGE 40-41



ELDER PAGE 44-45



PAGE 46

PAGE 46





balmoral caernarfon & rochester

One of our most popular designs the Balmoral is a classic Georgian style door but with the availability of a vast selection of modern and traditional glass designs to add that personal touch.

Similar to the Balmoral's twin glass design are the Caernarfon and Rochester doors.

The Caernarfon has a rounded top offering a softer dimension to the glazing area whilst the Rochester's 'eye brow' design offers an elegant feel.













Kara Glass Design (Red)



Palma Glass Design



Scotia Glass Design with Brass Caming



Savana Glass Design



Kara Glass Design with Zinc Caming



Sierra Glass Design

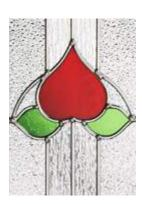


Aspen Glass Design

BALMORAL DOOR DESIGN



Monza Glass Design



Edwardian Detail The Diamond backing glass features Rain detail.

ROCHESTER DOOR DESIGN



Edwardian Glass Design

PRESTIGE COLOURS YOU LOVE THE MOST



Let us inspire you with our selection of 9 Standard & 36 Bespoke colours.

Specially chosen for you. Available on any of our Traditional & Contemporary doors (see page 10).

Longer lead times and Premium rates apply to all Prestige colours.

CAERNARFON DOOR DESIGN



Lunna Glass Design



Zinc Caming Available on all



Brass Caming Available on Kara, Scotia & Andorra only





Kara Coloured, Red, Green, Blue & Grey available in Zinc Caming Only

edinburgh & richmond

Another classic door design offering a high level of privacy and the ability to customise using one of the arched top decorative glazing units.

Similar to the arch top of the Edinburgh is the Richmond door design featuring a traditional Georgian style glazing cassette. These doors can be supplied with clear or frosted glass and are double glazed as standard.









VALENTIA GLASS DESIGN





Aspen Glass Design



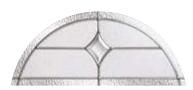
Valentia Glass Design



Kara Glass Design with Zinc Caming



Andorra Glass Design with Zinc Caming



Palma Glass Design



Sierra Glass Design



Savana Glass Design



Trieste Glass Design



Kara Glass Design (Red)



Edwardian Glass Design

RICHMOND DOOR DESIGN



Obscure Glass see note below



OBSCURE/FROSTED GLASS

The Richmond door is available with a choice of five standard obscure patterns Bark, Leaf, Stipple, Westminster & Satin. See installer for more details.

EDINBURGH DOOR DESIGN



Monza Glass Design

PRESTIGE COLOURS YOU LOVE THE MOST



Let us inspire you with our selection of 9 Standard & 36 Bespoke colours.

Specially chosen for you. Available on any of our Traditional & Contemporary doors (see page 10).

Longer lead times and Premium rates apply to all Prestige colours.

EDINBURGH DOOR DESIGN



Lunna Glass Design



Zinc Caming Available on all



Brass Caming Available on Kara, Scotia & Andorra only





KARA Coloured, Red, Green, Blue & Grey available in Zinc Caming Only

durham

Enjoy a lighter brighter feel with the elegant arched design of the Durham door. Combine colour and unique glass designs to create a personalised entrance.

The large single glazed panel highlights the delicate intricacies of the glass within.











DURHAM DOOR DESIGN



Monza Glass Design

Savana Glass Design



Trieste Glass Design



Scotia Glass Design with Brass Caming



Sierra Glass Design



Lunna Glass Design



Edwardian Glass Design



Sierra Detail



Kara Glass Design with Zinc Caming



(Grey)

PRESTIGE COLOURS YOU LOVE THE MOST



Let us inspire you with our selection of 9 Standard & 36 Bespoke colours.

Specially chosen for you. Available on any of our Traditional & Contemporary doors (see page 10).

Longer lead times and Premium rates apply to all Prestige colours.



Zinc Caming Available on all



Brass Caming Available on Kara, Scotia & Andorra only





KARA Coloured, Red, Green, Blue & Grey available in Zinc Caming Only

leeds

The three glazing panes of the Leeds door allows you to create even more of a statement with many clever decorative glass creations available.

Offering a welcoming look whatever the weather.











WESTERFIELD HOUSE



LEEDS DOOR DESIGN



Trieste Glass Design



Andorra Glass Design with Zinc Caming



Palma Glass Design



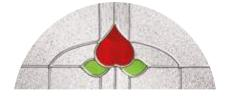
Aspen Glass Design





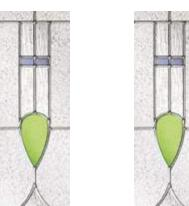
Valentia Glass Design







Sierra Glass Design



Edwardian Glass Design



Kara Glass Design (Green)



Lunna Detail

PRESTIGE COLOURS YOU LOVE THE MOST



Let us inspire you with our selection of 9 Standard & 36 Bespoke colours.

Specially chosen for you. Available on any of our Traditional & Contemporary doors (see page 10).

Longer lead times and Premium rates apply to all Prestige colours.



Zinc Caming Available on all



Brass Caming Available on Kara, Scotia & Andorra only





KARA Coloured, Red, Green, Blue & Grey available in Zinc Caming Only

alnwick

Classy twin top glazing adds sophistication to this already classic design whilst maintaining privacy and that feeling of security. For that ultimate feeling of security why not choose the Alnwick Solid with its six featured panels offering a safe and secure feeling to any home.

































ALNWICK DOOR DESIGN



Scotia Glass Design with Brass Caming



Aspen Glass Design




Valentia Glass Design



Andorra Glass Design with Zinc Caming




Palma Glass Design



Sierra Glass Design



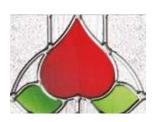
Savana Glass Design



Kara Glass Design (Blue)



Trieste Glass Design



Edwardian Glass Design



Sierra Glass Design



Kara Red Detail



Monza Glass Design



PRESTIGE COLOURS YOU LOVE THE MOST



Let us inspire you with our selection of 9 Standard & 36 Bespoke colours.

Specially chosen for you. Available on any of our Traditional & Contemporary doors (see page 10).

Longer lead times and Premium rates apply to all Prestige colours.



Zinc Caming Available on all



Brass Caming Available on Kara, Scotia & Andorra only





KARA Coloured, Red, Green, Blue & Grey available in Zinc Caming Only

conwy

This versatile door design is suitable for most entrances, from a main entrance to a kitchen door or even a garage door. The highly decorative glass designs available ensure you can make a grand entrance whilst maintaining maximum light into your home. Or control light and privacy by selecting our attractive integrated door blind, ideal for kitchens, rear doors & garages.









ENERGY RATING

CONWY DOOR DESIGN



Andorra Glass Design with Zinc Caming



Kara Glass Design (Grey)



Aspen Glass Design



Trieste Glass Design




Kara Glass Design (Red)



Scotia Glass Design with Brass Caming



[Mini blinds are double glazed and available in white only]



Aspen Detail



Lunna Glass Design



PRESTIGE COLOURS YOU LOVE THE MOST



Let us inspire you with our selection of 9 Standard & 36 Bespoke colours.

Specially chosen for you. Available on any of our Traditional & Contemporary doors (see page 10).

Longer lead times and Premium rates apply to all Prestige colours.



Zinc Caming Available on all



Brass Caming Available on Kara, Scotia & Andorra only





KARA Coloured, Red, Green, Blue & Grey available in Zinc Caming Only

bowes

The Bowes is a relatively new addition to our range, its geometric design featuring four glazed areas giving it a solid feel whilst maintaining a high degree of light transference.

This design is a firm favourite with those with an eye for symmetry and the love of a classic design.









ENERGY RATING

BOWES DOOR DESIGN



Palma Glass Design



Kara Glass Design with Brass Caming



Valentia Glass Design



Edwardian Glass Design





Kara Glass Design (Red)



Lunna Glass Design












Kara Glass Design (Blue)

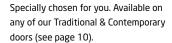


Kara Green Detail

PRESTIGE COLOURS YOU LOVE THE MOST



Let us inspire you with our selection of 9 Standard & 36 Bespoke colours.



Longer lead times and Premium rates apply to all Prestige colours.



Zinc Caming Available on all



Brass Caming Available on Kara, Scotia & Andorra only





KARA Coloured, Red, Green, Blue & Grey available in Zinc Caming Only



13TH morton arundel & dunster

One of our more popular contemporary designs the Morton has its four glazing apertures centrally aligned.

As an alternative to this the Arundel door always features the glazing to the handle side of the door whilst the Dunster door always aligns the glazing to the hinge side of the door.





ARUNDEL

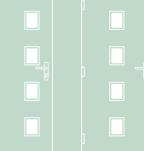
The four feature glazing apertures are always aligned to the handle side of the door.

MORTON

One of our more popular modern designs that positions the glazing features centrally.

DUNSTER

The four feature glazing apertures are always aligned to the hinge side of the door.







dunster

DOOR STYLES

DOOR STYLES

LANGE TO THE CONTEMPORARY

LANGE TO THE CONTEMPOR

arundel



Kara Glass Design (Blue)



Aspen Glass Design




Scotia Glass Design with Brass Caming



Andorra Glass Design with Zinc Caming











Kara Glass Design (Red)









Bloom Glass Design










Odessa Glass Design

ARUNDEL DOOR DESIGN



Sierra Glass Design



Odessa Detail

MORTON DOOR DESIGN



Palma Glass Design

PRESTIGE COLOURS YOU LOVE THE MOST



Let us inspire you with our selection of 9 Standard & 36 Bespoke colours.

chartwell

Specially chosen for you. Available on any of our Traditional & Contemporary doors (see page 10).

Longer lead times and Premium rates apply to all Prestige colours.

DUNSTER DOOR DESIGN





Zinc Caming Available on all



Brass Caming Available on Kara, Scotia & Andorra only






KARA Coloured, Red, Green, Blue & Grey available in Zinc Caming Only

TH Wark peil & eye

Growing in popularity the Wark door design features a full length glass panel centrally positioned within the door.

The Peil and Eye designs offer a variation on this by always aligning the glass panel to the handle side of the Peil door and the hinge side on the Eye door. Often a standard obscure [frosted] pattern can offer a simple but effective feature.

Note: Standard obscure patterns are double glazed as standard.





PEIL

The glass is always aligned to the handle side of the door.

WARK

The glass is always aligned centrally.

FYE

The glass is always aligned to the hinge side of the door.







eye

DOOR STYLES

DOOR STYLES

DOOR STYLES

DOOR STYLES

DOOR STYLES



Canvas Glass Design



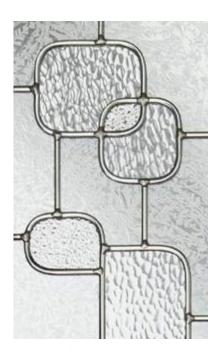
Radiant Glass Design



Canvas Glass Design



Radiant Glass Design



Canvas Detail Beautiful flowing lines are the hallmark of these highly desirable designs

PEIL DOOR DESIGN



Obscure Glass see note below



OBSCURE/FROSTED GLASS

The Peil door is available with a choice of five standard obscure patterns Bark, Leaf, Stipple, Westminster & Satin. See installer for more details.

WARK DOOR DESIGN



Canvas Glass Design

PRESTIGE COLOURS YOU LOVE THE MOST



Let us inspire you with our selection of 9 Standard & 36 Bespoke colours.

Specially chosen for you. Available on any of our Traditional & Contemporary doors (see page 10).

Longer lead times and Premium rates apply to all Prestige colours.

EYE DOOR DESIGN



Radiant Glass Design



Zinc Caming Available on all



Brass Caming Available on Kara, Scotia & Andorra only





KARA Coloured, Red, Green, Blue & Grey available in Zinc Caming Only



Canvas

Glass Design



15TH somerton

Live life on the curve - this ultra modern door has five strategically positioned glazing apertures which form a curve around the handle side of the door offering differing glimpses of the outside world.









SOMERTON DOOR DESIGN



Andorra Glass Design with Zinc Caming



Glacier Glass Design



Scotia Glass Design with Brass Caming



Sierra Glass Design



(Red)

Kara Glass Design











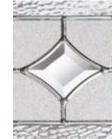




Glacier Breeze Glass Design Glass Design



Scotia Glass Design with Brass Caming



Palma Glass Design



Kara Glass Design with Zinc Caming



Lunna Glass Design



Andorra detail shown with Zinc Caming

PRESTIGE COLOURS YOU LOVE THE MOST



chartwell Let us inspire you with our selection

of 9 Standard & 36 Bespoke colours.

Specially chosen for you. Available on any of our Traditional & Contemporary doors (see page 10).

Longer lead times and Premium rates apply to all Prestige colours.



Zinc Caming Available on all



Brass Caming Available on Kara, Scotia & Andorra only





KARA Coloured, Red, Green, Blue & Grey available in Zinc Caming Only

16 TH orford lincoln & barnard

The contemporary split panel design of the Orford, Lincoln and Barnard doors feature complementary featured glazing to be used to enhance their looks.

The Orford door has the panels aligned centrally whist the Lincoln has them aligned to the handle side with the Barnard aligning to the hinge side.





LINCOLN

The two feature glazing apertures are always aligned to the handle side of the door.

ORFORD

The feature glazing apertures are always aligned centrally in the door.

BARNARD

The two feature glazing apertures are always aligned to the hinge side of the door.



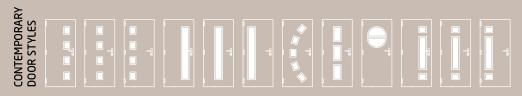




orford



barnard

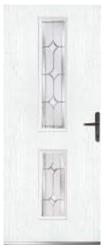




Scotia Glass Design with Zinc Caming




Andorra Glass Design with Zinc Caming

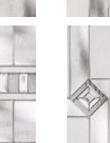


Palma Glass Design



Aspen Glass Design



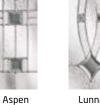








Glass Design





Lunna Glass Design







Kara Glass Design (Blue) Glass Design

LINCOLN DOOR DESIGN



Valentia Glass Design



Valentia Detail

ORFORD DOOR DESIGN



Kara Glass Design with Brass Caming

PRESTIGE COLOURS YOU LOVE THE MOST



Let us inspire you with our selection of 9 Standard & 36 Bespoke colours.

Specially chosen for you. Available on any of our Traditional & Contemporary doors (see page 10).

Longer lead times and Premium rates apply to all Prestige colours.

BARNARD DOOR DESIGN



Sierra Glass Design



Zinc Caming Available on all



Brass Caming Available on Kara, Scotia & Andorra only






KARA Coloured, Red, Green, Blue & Grey available in Zinc Caming Only

etal

The distinctive three panel look of the Etal contemporary door is further enhanced by many of the decorative glass








ETAL DOOR DESIGN



Andorra Glass Design with Zinc Caming



Palma Glass Design



Sierra Glass Design



Valentia Glass Design





Sierra Detail



Scotia Glass Design with Brass Caming

anthracite



Kara Glass Design (Red)



Savana Glass Design



Trieste Glass Design



Aspen Glass Design



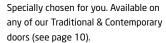
Lunna Glass Design



Let us inspire you with our selection of 9 Standard & 36 Bespoke colours.

chartwell

PRESTIGE COLOURS YOU LOVE THE MOST



Longer lead times and Premium rates apply to all Prestige colours.



Zinc Caming Available on all



Brass Caming Available on Kara, Scotia & Andorra only





KARA Coloured, Red, Green, Blue & Grey available in Zinc Caming Only

18TH skipton

There's a touch of the art deco about this contemporary classic design.

The two semi circles one mirroring the other combine to give a circular illusion that can become a real focal point to any home.






SKIPTON

Sophisticated door styling with a cool choice of glazing options.





SKIPTON DOOR DESIGN



Scotia Glass Design with Brass Caming



Edwardian Glass Design



Palma Glass Design



Valentia Glass Design





Kara Glass Design with Brass Caming







Edwardian Glass Design





Andorra Glass Design with Zinc Caming






Lunna Glass Design



Andorra Glass Design with Zinc Caming



Edwardian Detail



Aspen Glass Design



(Green)

PRESTIGE COLOURS YOU LOVE THE MOST



chartwell

Let us inspire you with our selection of 9 Standard & 36 Bespoke colours.

Specially chosen for you. Available on any of our Traditional & Contemporary doors (see page 10).



Zinc Caming Available on all



Brass Caming Available on Kara, Scotia & Andorra only





KARA Coloured, Red, Green, Blue & Grey available in Zinc Caming Only

19 TH astley rufus & pickering

The Astley, Rufus and Pickering have, by popular demand, recently been added to our contemporary portfolio and its easy to see why.

Its use of two matching small glazing features set above and below a larger feature give the door a taller more refined look.





RUFUS

The two feature glazing apertures are always aligned to the handle side of the door.

ASTLEY

The feature glazing apertures are always aligned centrally in the door.

PICKERING

The two feature glazing apertures are always aligned to the hinge side of the door.







astley



pickering





Aspen Glass Design




Lunna Glass Design



Matrix Glass Design









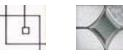












Matrix Lunna Glass Design Glass Design









Aspen Glass Design



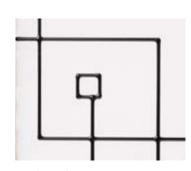
Nevis

Glass Design

RUFUS DOOR DESIGN



Aspen Glass Design



Matrix Detail

ASTLEY DOOR DESIGN



Matrix Glass Design

PRESTIGE COLOURS YOU LOVE THE MOST



Let us inspire you with our selection of 9 Standard & 36 Bespoke colours.

chartwell



Longer lead times and Premium rates apply to all Prestige colours.

PICKERING DOOR DESIGN





Zinc Caming Available on all



Brass Caming Available on Kara, Scotia & Andorra only





KARA Coloured, Red, Green, Blue & Grey available in Zinc Caming Only

20TH

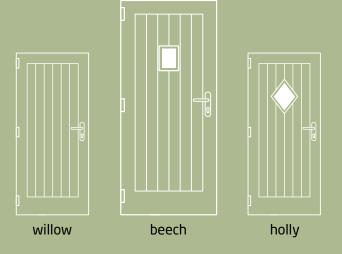
Introducing our

New Distinctive Cottage Range

A traditional tongue & grooved plank appearance with complementary top and bottom rails are the principal feature of all our new cottage range.

All offering that secure country side feel for either front or rear door installations. These simple designs offer you a classy and cosy look to your home.

elder





BEECH DOOR DESIGN



Sierra Glass Design



Scotia Glass Design with Brass Caming



Kara Glass Design with Brass Caming




Aspen Glass Design



Aspen Glass Design



Lunna Glass Design



Kara Glass Design (Blue)




Andorra detail shown with Zinc Caming

PRESTIGE COLOURS YOU LOVE THE MOST



Let us inspire you with our selection of 4 Standard & 36 Bespoke colours.

chartwell





Zinc Caming Available on all



Brass Caming Available on Kara, Scotia & Andorra only





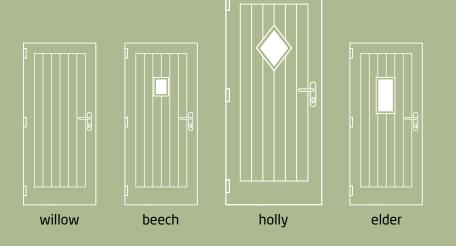
KARA Coloured, Red, Green, Blue & Grey available in Zinc Caming Only

21 ST holly

The Holly Diamond design offers traditional country style, but with an additional twist: an intriguing diamond-shaped glazing panel that makes your home a little different.

As Shirley Bassy would say

Diamonds are forever





HOLLY DOOR DESIGN



Sierra Glass Design



Lunna Glass Design



Kara Glass Design with Zinc Caming



Savana Glass Design




Trieste Glass Design

Aspen

Glass Design





Andorra Glass Design with Zinc Caming

Palma

Glass Design





Scotia Glass Design with Brass Caming

Monza Detail

PRESTIGE COLOURS YOU LOVE THE MOST



Let us inspire you with our selection of 4 Standard & 36 Bespoke colours.

Specially chosen for you. Available on any of our Traditional & Contemporary doors (see page 10).



Zinc Caming Available on all



Brass Caming Available on Kara, Scotia & Andorra only





KARA Coloured, Red, Green, Blue & Grey available in Zinc Caming Only

2 ND elder

Want that traditional Country Cottage feel...

Then you cant go wrong with our Elder new cottage design.

Its aesthetically proportioned glazing aperture gives that comforting feeling to a timeless design.

A wide selection of glass designs are available to enhance this design











ELDER DOOR DESIGN



Aspen Glass Design



Monza Glass Design



Scotia Glass Design

with Brass Caming

Kara Glass Design with Zinc Caming



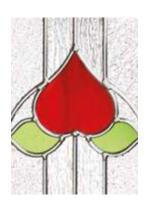
Trieste Glass Design



Savana Glass Design



Andorra Glass Design with Zinc Caming



Edwardian Detail





PRESTIGE COLOURS YOU LOVE THE MOST





Let us inspire you with our selection of 4 Standard & 36 Bespoke colours.

Specially chosen for you. Available on any of our Traditional & Contemporary doors (see page 10).



Zinc Caming Available on all



Brass Caming Available on Kara, Scotia & Andorra only





KARA Coloured, Red, Green, Blue & Grey available in Zinc Caming Only

2380

Stable Doors, Side Lights & Double Doors

SafeGuard Composite Doors also offer a range of stable doors complimentary side lights and a comprehensive range of double doors. All manufactured to the same exacting standards utilising the full range of colours and designs. [Limited choice on side lights.]

A stable door is the ideal solution for a back door, yet is also suitable for a front door too.

The stable door whilst secure and offering improved thermal performance is by the nature of its construction ideally designed for use only in sheltered locations.

Ask your installer for more details

Stable Door Range

Additional glass ranges available. Epsom page 41, Haydock page 43 & Kempton page 45.



AINTREE



HAYDOCK DOOR Andorra Glass Design with Zinc Caming



EPSOM DOORKara Glass Design with Zinc Caming



KEMPTON DOORKara Glass Design with Brass Caming



SIDE LIGHTS

When you need more than just a door.

Many doors also have side panels that extend the decorative glazing over a wider area and make a stunning design statement. Our Balmoral, Caernarfon and Rochester doors also have matching side panels

available, allowing you to upgrade that perfect design statement. The side panels offer all the benefits of our GRP composite doors and mean you can create the complete entrance.

Easy to operate High Security adjustable multipoint locking systems are also included as standard.



CAERNARFON DOOR & SINGLE SIDE LIGHT with Aspen glass design



PEIL DOORS RUBY RED with Radiant glass design



MORTON DOORS with Palma glass design

THE SAFEGUARD DOUBLE DOOR RANGE

Stunning Aesthetics

For those of you with a Grand Entrance to create then look no further than a SafeGuard 'Double Door' set. Based on our existing Traditional & Contemporary door ranges a pair of matching doors can be brought

together to create that stunning entrance only limited in design by your own imagination. Any of our double doors can also be created using any of the Prestige colours (see page 10)



24TH and finally...

...whatever design, style or colour

- we can promise your new front door will be a beautiful addition to your home.



www.safeguardproducts.co.uk

Door and glass colours shown in this brochure should be used for guidance only as the limitations in photographic and printing processes may mean that colours of products vary from those illustrated. All doors are provided with white internal skins, as standard, although Golden Oak and Rosewood are also available stained on both sides. Bespoke coloured doors as per page 10 can be painted on one or both sides. All information in this publication is provided for guidance only and is given in good faith. SafeGuard reserve the right to alter specifications without prior notice. All images are for illustration purposes only. Safeguard have a policy of continuous improvement and reserve the right to change specification and designs at any time without notice. Please check with your installer prior to ordering to confirm availability of your specification requirements.

29814 SafeGuard Composite Door Collection Brochure August 2017 - Rev3.

